

# **BCR5AS-12A**

## Triac

Medium Power Use

REJ03G0291-0200 Rev.2.00 Nov 30, 2007

#### **Features**

•  $I_{T (RMS)} : 5 A$  $V_{DRM} : 600 \text{ V}$ 

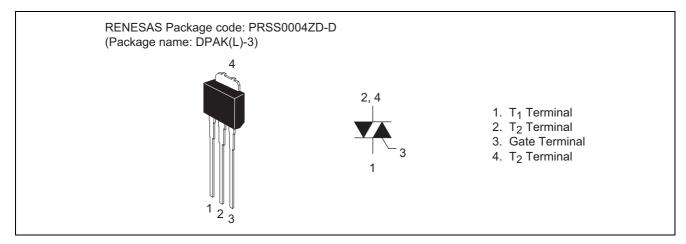
 $I_{FGTI}$ ,  $I_{RGTI}$ ,  $I_{RGT III}$ : 30 mA

Non-Insulated Type

Planar Passivation Type

Lead Mounted Type

### **Outline**



## **Applications**

Hybrid IC, solid state relay, switching mode power supply, light dimmer, electric fan, electric blanket, washing machine, and other general purpose control applications

## **Maximum Ratings**

Parameter	Symbol	Voltage class	Unit	
Faranietei	Symbol	12		
Repetitive peak off-state voltage <sup>Note1</sup>	$V_{DRM}$	600	V	
Non-repetitive peak off-state voltage <sup>Note1</sup>	$V_{DSM}$	720	V	

Parameter	Symbol	Ratings	Unit	Conditions
RMS on-state current	I <sub>T (RMS)</sub>	5	А	Commercial frequency, sine full wave 360° conduction, Tc = 103°C <sup>Note3</sup>
Surge on-state current	I <sub>TSM</sub>	50	А	60Hz sinewave 1 full cycle, peak value, non-repetitive
I <sup>2</sup> t for fusing	l <sup>2</sup> t	10.4	A <sup>2</sup> s	Value corresponding to 1 cycle of half wave 60Hz, surge on-state current
Peak gate power dissipation	$P_{GM}$	3	W	
Average gate power dissipation	P <sub>G (AV)</sub>	0.3	W	
Peak gate voltage	$V_{GM}$	10	V	
Peak gate current	I <sub>GM</sub>	2	Α	
Junction temperature	Tj	- 40 to +125	°C	
Storage temperature	Tstg	- 40 to +125	°C	
Mass	_	0.26	g	Typical value

Notes: 1. Gate open.

## **Electrical Characteristics**

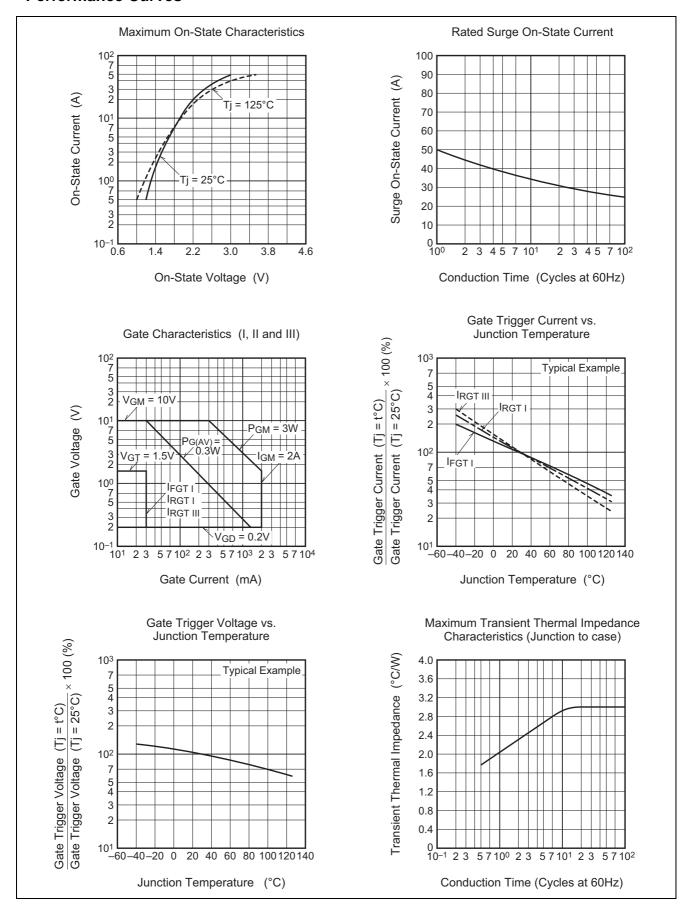
Parameter		Symbol	Min.	Тур.	Max.	Unit	Test conditions
Repetitive peak off-state current		I <sub>DRM</sub>	_	_	2.0	mA	Tj = 125°C, V <sub>DRM</sub> applied
On-state voltage		$V_{TM}$	_	_	1.8	V	Tc = 25°C, I <sub>TM</sub> = 7 A, Instantaneous measurement
Gate trigger voltage <sup>Note2</sup>	I	$V_{FGTI}$	_	_	1.5	V	$Tj = 25^{\circ}C, V_D = 6 V, R_L = 6 \Omega,$
	II	$V_{RGTI}$	_	_	1.5	V	$R_G = 330 \Omega$
	III	$V_{RGTIII}$		_	1.5	V	
Gate trigger current <sup>Note2</sup>	I	$I_{\text{FGTI}}$			30	mA	$Tj = 25$ °C, $V_D = 6$ V, $R_L = 6$ Ω,
	II	$I_{RGTI}$			30	mA	$R_G = 330 \Omega$
	III	I <sub>RGTIII</sub>			30	mA	
Gate non-trigger voltage		$V_{GD}$	0.2	_	_	V	$Tj = 125^{\circ}C, V_D = 1/2 V_{DRM}$
Thermal resistance		R <sub>th (j-c)</sub>			3.0	°C/W	Junction to case <sup>Note3</sup>
Critical-rate of rise of off-state commutating voltage <sup>Note4</sup>		(dv/dt)c	5	_	_	V/μs	Tj = 125°C

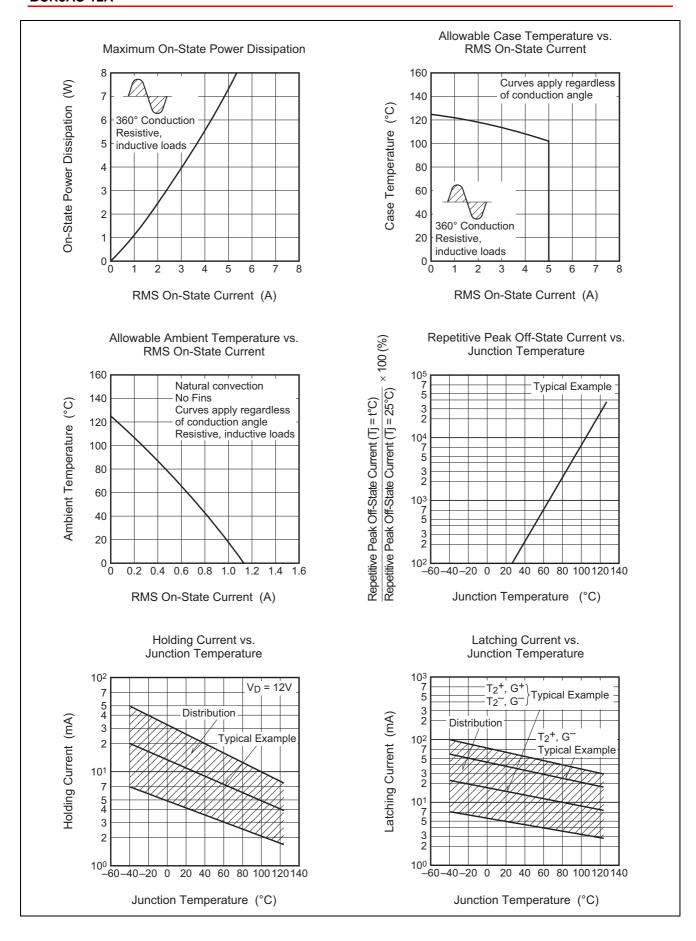
Notes: 2. Measurement using the gate trigger characteristics measurement circuit.

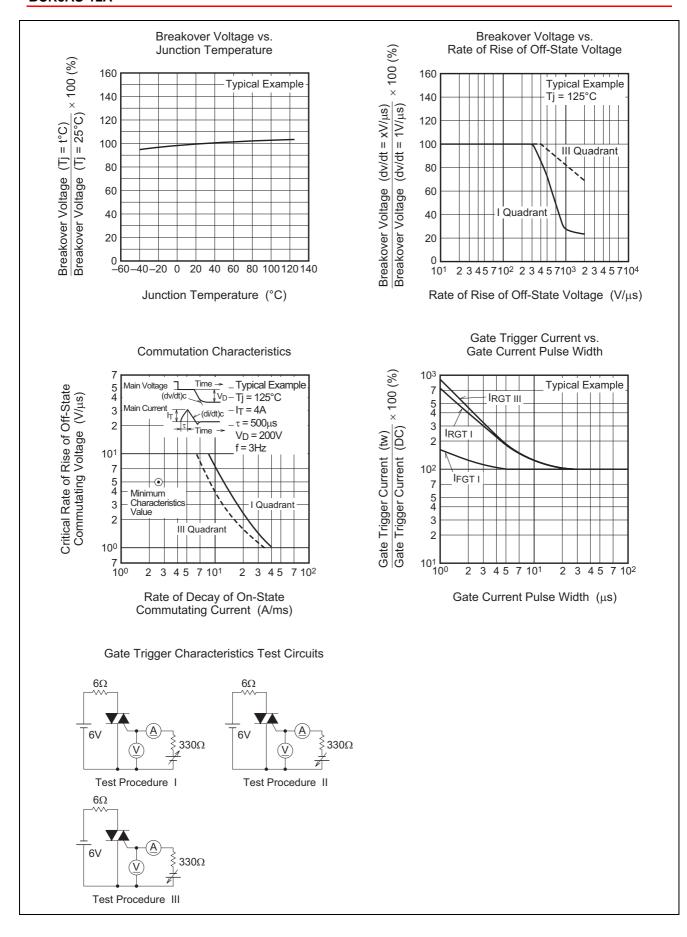
- 3. Case temperature is measured on the  $T_2$  tab.
- 4. Test conditions of the critical-rate of rise of off-state commutating voltage is shown in the table below.

Test conditions	Commutating voltage and current waveforms (inductive load)		
1. Junction temperature Tj = 125°C	Supply Voltage		
2. Rate of decay of on-state commutating current (di/dt)c = -2.5 A/ms	Main Current (di/dt)c - Time		
3. Peak off-state voltage V <sub>D</sub> = 400 V	Main Voltage Time		

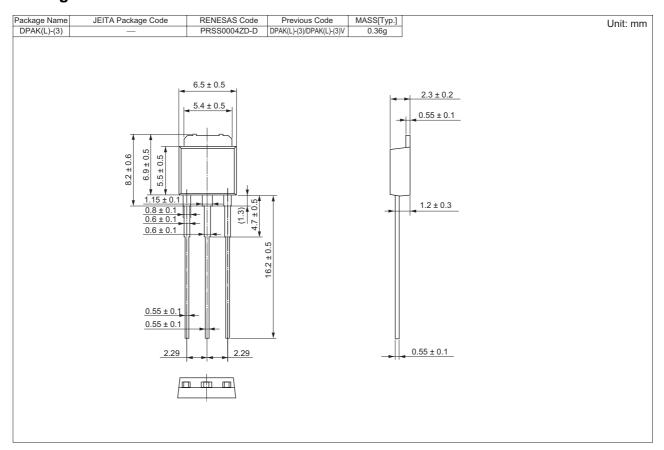
### **Performance Curves**







## **Package Dimensions**



## **Order Code**

Lead form	Standard packing	Quantity	Standard order code	Standard order code example
Straight type	Vinyl sack	100	Type name – A1	BCR5AS-12A-A1

Note: Please confirm the specification about the shipping in detail.

#### Renesas Technology Corp. sales Strategic Planning Div. Nippon Bldg., 2-6-2, Ohte-machi, Chiyoda-ku, Tokyo 100-0004, Japan

- Renesas lechnology Corp. Sales Strategic Planning Div. Nippon Bldg., 2-6-2, Ohte-machi, Chiyoda-ku, Tokyo 100-0004, Japan Notes:

  1. This document is provided for reference purposes only so that Renesas customers may select the appropriate Renesas products for their use. Renesas neither makes warrantes or representations with respect to the accuracy or completeness of the information in this document nor grants any license to any intellectual property girbs to any other rights of representations with respect to the information in this document in this document of the purpose of the respect to the information in this document in the product data, diagrams, charts, programs, algorithms, and application circuit examples.

  3. You should not use the products of the technology described in this document for the purpose of military use. When exporting the products or technology described herein, you should follow the applicable export control laws and regulations, and procedures required by such laws and regulations, and procedures required to change without any plan protein. Before purchasing or using any Renesas products listed in this document, in the development is satisfied. The procedure is such as the development of the dev



## **RENESAS SALES OFFICES**

http://www.renesas.com

Refer to "http://www.renesas.com/en/network" for the latest and detailed information.

#### Renesas Technology America, Inc.

450 Holger Way, San Jose, CA 95134-1368, U.S.A Tel: <1> (408) 382-7500, Fax: <1> (408) 382-7501

Renesas Technology Europe Limited
Dukes Meadow, Millboard Road, Bourne End, Buckinghamshire, SL8 5FH, U.K.
Tel: <44> (1628) 585-100, Fax: <44> (1628) 585-900

Renesas Technology (Shanghai) Co., Ltd.
Unit 204, 205, AZIACenter, No.1233 Lujiazui Ring Rd, Pudong District, Shanghai, China 200120 Tel: <86> (21) 5877-1818, Fax: <86> (21) 6887-7858/7898

Renesas Technology Hong Kong Ltd.
7th Floor, North Tower, World Finance Centre, Harbour City, Canton Road, Tsimshatsui, Kowloon, Hong Kong Tel: <852> 2265-6688, Fax: <852> 2377-3473

**Renesas Technology Taiwan Co., Ltd.** 10th Floor, No.99, Fushing North Road, Taipei, Taiwan Tel: <886> (2) 2715-2888, Fax: <886> (2) 3518-3399

Renesas Technology Singapore Pte. Ltd.
1 Harbour Front Avenue, #06-10, Keppel Bay Tower, Singapore 098632 Tel: <65> 6213-0200, Fax: <65> 6278-8001

Renesas Technology Korea Co., Ltd. Kukje Center Bldg. 18th Fl., 191, 2-ka, Hangang-ro, Yongsan-ku, Seoul 140-702, Korea Tel: <82> (2) 796-3115, Fax: <82> (2) 796-2145

Renesas Technology Malaysia Sdn. Bhd
Unit 906, Block B, Menara Amcorp, Amcorp Trade Centre, No.18, Jln Persiaran Barat, 46050 Petaling Jaya, Selangor Darul Ehsan, Malaysia Tel: <603> 7955-9390, Fax: <603> 7955-9510